UConn's QM Recipe A Pinch Here and Dollop There

QM Mid-Atlantic Conference, March 24, 2015

David Des Armier Jr., *Instructional Designer*Jennifer Parker, *Instructional Designer*University of Connecticut



Objectives

- Identify your institution's QM recipe (tools, procedures, and strategies) to help faculty develop courses meeting Quality Matters standards.
- 2. Compare and contrast UConn's QM recipe with your institution's.
- 3. Discuss how you might enhance your institution's QM recipe.

What's Your QM Recipe? (obj #1)



- How (if at all) did your institution adopt Quality Matters?
- What procedures does your institution have in place to promote Quality Matters' standards?
- What tools and strategies does your institution use to help faculty meet Quality Matters' standards?

Background

2008

UConn's Center for Continuing Studies' purchased QM membership

2015 UConn QM Recipe

2006

UConn requested permission to use QM materials (not a member)

2010

UConn purchased institutional QM membership

UConn's QM Recipe (obj #2)

For best results, mix all ingredients.

2 cups Exploring Online Learning Course

16 oz Quality Matters Workbook, 5th edition (hardcopy)

1 cup Kick-off Course Development Meeting

5 cups Faculty Consultation with an eCampus Instructional Designer

3 dollops Course Design Plan Template (Alignment of Standards 2-6)

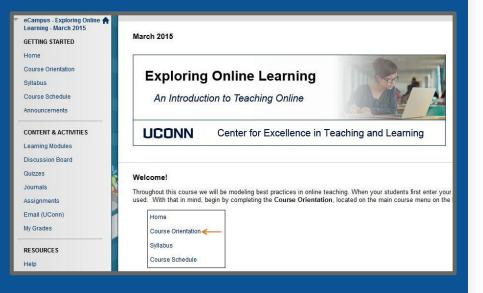
2 dollops Syllabus Template (Alignment of Standards 1, 7, 8)

1 dollop Learning Management System (LMS) Course Template

1 cup Informal Quality Matters Review

1 pinch Wrap-up Meeting (post implementation) and Support


Exploring Online Learning



- Two week online course for UConn faculty (adapted from Brown University's Facilitating Learning Online)
- Facilitated by eCampus instructional designers
- Objectives:
 - Use LMS tools from the student perspective.
 - Discuss best practices in online teaching with peers.
 - Write course-level objectives.
 - Apply QM standards to a sample online course.

Quality Matters Workbook

- Given to all faculty working with eCampus
- Required textbook for Exploring Online Learning course



Kick-off Course Development Meeting



- Review contract.
- Set expectations, including meeting 3-point QM standards.
- Introduce and pair with instructional designer.
- Begin course design process.

Faculty Consultation with Instructional Designer




- Meet 3-9 months prior to course delivery.
- Map out course objectives and aligning assessments.
- Map out module objectives with aligning learning activities and instructional materials.
- Assist with development in LMS and selected technologies.

UConn Templates

(related to QM)

- 1. Course Design Plan (Sample)
- 2. Syllabus (Sample)
- 3. LMS (Orientation, Menu & Module)



Informal QM Review

Before implementation, instructional designer and faculty use QM scoring rubric to ensure Essential Standards are met.

- 1. Review QM course worksheet. (page 34-36)
- Complete scoring sheet, both instructional designer and faculty. (page 32)
- 3. Plan course improvements, if needed. (page 33)

Wrap-Up Meeting & Support



 $\label{lem:computer_survey} Dustwin, Online Computer Survey. Retrieved from https://openclipart.org/detail/195847/Online\% 20Computer% 20Survey$

- 1. Review student survey data.
 - a. eCampus <u>initial &</u> <u>summative surveys</u>
 - b. UConn <u>Student Evaluation</u> of <u>Teaching</u>
- Review <u>Facilitation Activity</u>
 Record (FAC from Community of Academic Technology Staff).
- 3. Note QM standards not met from previous informal review.
- 4. Create a revision action plan.


Refining the UConn Recipe (obj #3)

Purpose: To adapt to the cultural and institutional needs

Developments:

- 1. Self-Guided Online Course Design and Development (DIY Model)
- 2. eCampus Faculty Development Action Plan (Competencies)
- 3. Lunchtime Workshops (Face-to-Face)
 - Adding Instructional Design to your Toolbox
 - Preparing for Liftoff: Implementing Your Online Course
 - What does an Online Course Look Like?
- 4. Blended/Flipped Course Design and Support (University Initiative)
- 5. eCampus Knowledge Base (Applying Quality Matters Article)

Recipe Swap



Instructions: Write down 2 or 3 ideas and share.

How would you refine/enhance your institution's QM recipe?