


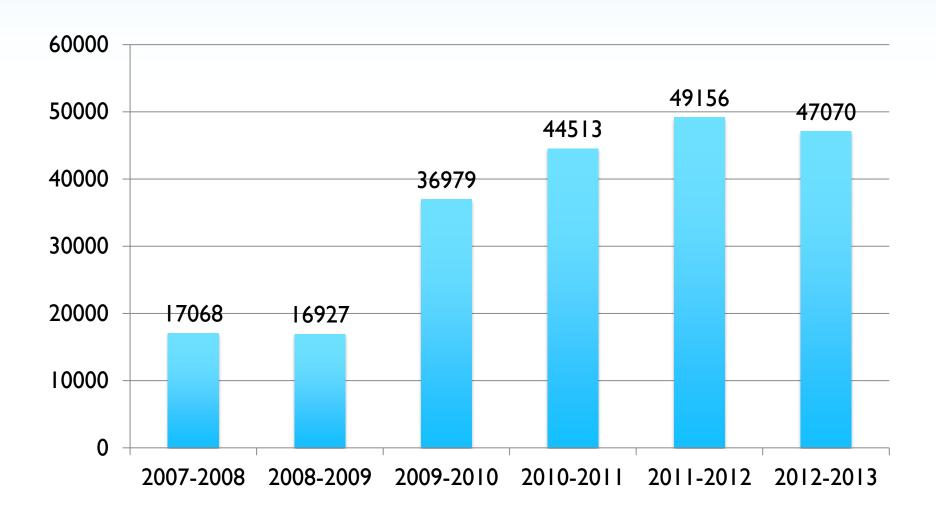
An Overview

Melissa Davis and Eliz Colbert

Who does NCVPS serve?



Enrollment



Percentage of Unique Students Enrolled in ADM Grades 6-12

School Year 2012-2013



Based on ADM projection for NCVPS funding formula published in 2012. Reflects ADM in grades 6-12. Enrollments reported are unique students.

NCVPS Courses

Core Courses (33) World Languages (25)

Test
Preparation
(I)

Arts & Electives (11)

Advanced Placement (19)

Career & Technical Education (7)

Credit Recovery (10) Occupational
Course of
Study (6)

Alignment to Standards

NC Standard Course of Study

International Association for K-I2
 Online Learning (iNACOL)

 Southern Regional Education Board (SREB)

NCVPS TEACHER CREDENTIALS

DEGREES EARNED

64% Master's 30%

4% **Doctoral**

Bachelor's 2%

Ed Specialist

ADDITIONAL CERTIFICATIONS

43%

39%

15%

National Board

College Board Advanced

Carolina **Online**

Teacher Placement



APPROXIMATELY

500

TEACHERS EMPLOYED EACH SEMESTER



58%

Teach in the **Face to Face** 100%

Highly

Qualified

100%

Receive 18 weeks

Additional Training Prior to Employment

www.ncvps.org



Quality Instruction

 Three consecutive years of finalists for the National Online Teacher of the Year Award

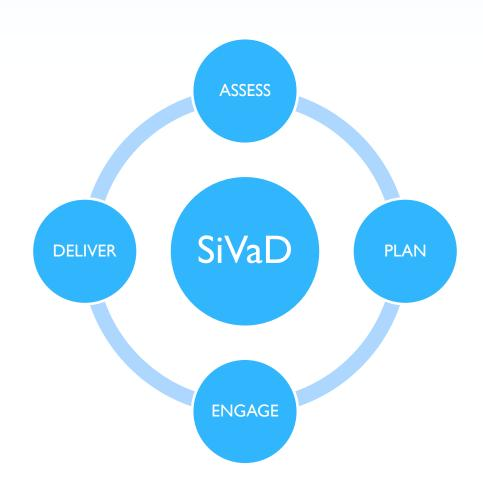
2012 National
 Online Teacher of
 the Year winner –
 Leslie Fetzer

Cost

- Funding for NCVPS is generated by the legislatively mandated funding formula (Session Law 2011-145, Section 7.22)
- Course Costs
 - Year long \$438
 - Block \$349
 - Summer \$235

Overview of the SiVaD Model

SUCCESS INDICATORS VALIDATED THROUGH ALIGNED DATA



VIEW THIS PREZI FOR MORE INFORMATION ON SUCCESS INDICATORS VALIDATED THROUGH ALIGNED DATA

HTTP://PREZI.COM/W4BXHO2AI_JK/?UTM_CAMPAIGN=SHARE&UTM_MEDIUM=COPY&RC=EX0SHARE