

Using QM Reporting Tools to Support, Adjust, & Create Your QA Initiative

Symposium on Data for QA: 8/11/2023













Part I: QM Data Reports

Objectives

Companion Handout:

- Lists all reports
- Asks for your ideas for report uses

https://tinyurl.com/QM Reports



Describe how to locate and prepare both standard and customized reports.



Identify characteristics and information found in various reports.



Brainstorm uses of various reports to support institution quality assurance implementation plans.

QM tools and processes were developed for inter-institutional quality assurance

Current uses include:

- Course development/redevelopment
- Quality assurance of existing courses
- Ongoing faculty professional development
- Focus attention on digital learning policies & steering committees
- Create a campus climate and structure that promotes teaching and learning
- Program or institution accreditation efforts



Continuous Improvement Pathways Supported by Data

Standards & process for action, feedback, and revision

Improvement of instruction supported by ongoing, inclusive Professional Development opportunities

Formalized Self-Review including data analysis

Course review and revision cycles following the QM recommended process & full Rubric

Use of review feedback beyond meeting Standards



Use QM Reports to Answer Key Questions



Professional Development

How many faculty have completed QM professional development?

Which workshops have individuals completed?

When were specific workshops completed?

Who is registered for upcoming sessions?



Course Reviews

How many and which courses are QM Certified courses?

How many Internal Reviews have been completed?

Which QM standards are most often missed?



Role Holders

How many peer reviewers and master reviewers do we have?

What is the status of each reviewer's or facilitator's certification?

Who are our current APPQMR and IYOC facilitators?



Types of Reports & How They Might Be Used

Companion Handout: Lists all reports

Located at: https://tinyurl.com/QMReports

Quality Matters Reports

Handout for "Fine-Tune Your Plan using QM Reports" - QM Connect LX (October 2020)

| Part I: General Information About Reports | 2 |
|--|---|
| Report Location | 2 |
| Types of Reports | 2 |
| Institution Report: Activity Report | 2 |
| Institution Report: Current Institution Training Registrants | 2 |
| Institution Report: Individuals Report | 2 |
| Custom Reports: Professional Development Reports | 2 |
| Registration Date Report | 2 |
| Course Start Date | 2 |
| Course Completion Report | 3 |
| Custom Reports: Course Review Reports | 3 |
| QM Certified Courses | 3 |
| Courses Submitted for Review | 3 |
| Courses Reviewed by Reviewers at My Institution | 3 |
| Rubric Standards Report | 3 |
| Custom Reports: Individual Reports | 3 |
| Individuals with QM Roles | 3 |
| QM Role Holders - Action Required | 4 |
| Part II: Example Uses of Reports | 5 |
| Institution Reports | 5 |
| Professional Development Reports | 5 |
| Course Review Reports | 5 |
| Individual Reports | 5 |
| | |



How to Locate Reports

Located in MyQM:

 QMCs have access within their MyQM account

Multiple Options:

- Activity Report
- Training Registrants
- Custom Reports
- Individuals Report

- Activity Report ?
- Current Institution Training Registrants ?
- Custom Reports ??
- Faculty Survey Responses
- Individuals Report ?
- Stipend Processing Settings ??
- Update Institution Profile



Institution Reports

- Provide snapshot overview
- Cannot add dates to customize reports
- Can export to PDF or Excel



Activity Report:

Lists your institution's QM activity



Current Institution Training Registrants:

Lists individuals affiliated with your institution who are currently registered for future QM professional development. (Includes resource site registration)



Individuals Report:

Lists individuals affiliated with your institution and their QM activity.

Individuals Report

Includes:

- Email address, first name, & last name
- QM roles and eligibility status of role
- Courses submitted by individual for review (internal and official reviews)
- Courses reviewed by individuals on review team
- All professional development activity

All Activity

| Export to Excel E | xport to PDF | |
|--|-----------------------|----------------|
| Please be patient. Exporting these repo | irts can take a few i | minutes for la |
| | | |
| AT A GLANCE: | | |
| Individuals: | | 540 |
| Individuals Trained: | | 394 |
| murviduais framed. | | 374 |
| Peer Reviewers: | | 19 |
| Master Reviewers: | | 6 |
| Facilitators: | | 6 |
| Courses Submitted for R | eview: | 87 |
| Closed Submitted Review | ws: | 93 |
| Self-Reviews | 22 | |
| Higher Ed QM-Manag | ged 2 | |
| Higher Ed Subscriber- Managed | 1 | |
| Higher Ed Internal Re | view 35 | |
| Higher Ed Subscriber- Managed managed by CRM | | |
| Higher Ed Subscriber- Managed Recertificat by a certified Course | | |



Custom Reports for QM Components



Course
Reviews &
Rubric
Standards



Professional Development



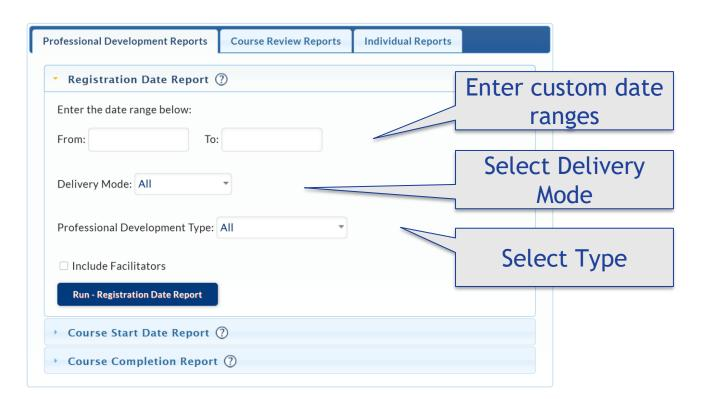
Individuals with QM Roles











Three Custom Report Types



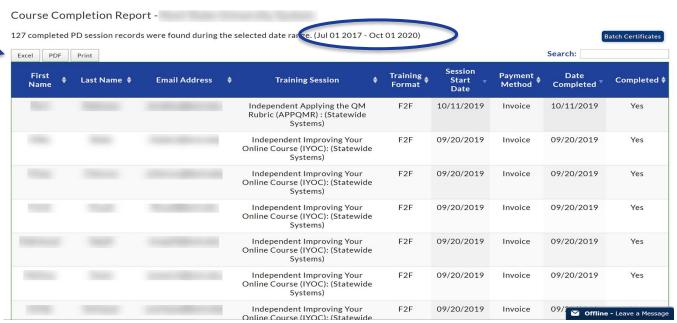
Types of Professional Development Reports

- Registration Date: Registered Individuals by Registration Date
- Course Start Date: Registered Individuals by Course Start Date
- Course Completion Report:
 Displays Individuals by Course Start
 Date



Professional Development: Course Completion Report Example

Course Completion Report





Types of Course Review Reports



QM Certified Courses

Lists all formal course reviews sponsored by your institution

Courses Submitted for Review

• Lists courses submitted for review by your institution (filter by type).

Courses Reviewed by Reviewers at My Institution

 Lists course reviews (filter by type) started on or between the date range entered

Rubric Standards Report

 Aggregate report of course review outcomes for all closed course reviews.

Certified Courses Report Example

QM-Certified Courses

| QM-Certified Courses - | University Sy | rstem | | | | | | |
|---|-------------------------------|-----------------|--------------------------|--------------------------|-------------------|----------------|--------------------------|-------------------------|
| 33 reviews were found d Iring the selected d | ate range. (Jul 01 201 | 17 - Oct 01 202 | 0) | | | | Bat | ch Certificates |
| Excel PDF Print | | | | | | Search: | | |
| Course Name | Course Number | Review Type | Review QM Coordinator | Course Representative | Review Outcome | Start Date | End Date [‡] | Certified ♦ Date |
| Accounting Information for Executive Action | EMBA 67032 | Subscriber | | 200 | MetFirst | 2019- 11-06 | 2019- 12-05 | 2019-12- 05 |
| Accounting/Finance | Certified Business Advisor | QM | | | MetAmend | 2020- 07-14 | 2020- 08-12 | 2020-08- 21 |
| Algorithms and Programming I | CS 61002 | Subscriber | | - | MetAmend | 2017- 05-16 | 2017- 07-14 | 2017-09- 06 |
| Biostatistics in Public Health | BST 52019 | Subscriber | | - | MetFirst | 2019- 05-06 | 2019- 06-24 | 2019-06- 24 |
| Business Strategy | MIS 64185 | Subscriber | | | MetFirst | 2019- 06-03 | 2019- 07-11 | 2019-07- 11 |
| Communicable Diseases | PH 30012 | Subscriber | | Total Control | MetFirst | 2018- 10-01 | 2018- 11-06 | 2018-11- 06 |
| Financial Reporting for Executives | EMBA 67031 | Subscriber | | | MetAmend | 2020- 04-15 | 2020- 05-21 | 2020-06- 17 |
| Global Conditions and Macroeconomic Policy | ECON 62021 | Subscriber | | | MetAmend | 2019- 04-10 | 2019- 05-22 | 2019-06- 13 |
| Global Supply Chain Management and Sustainability Strategies | MIS 64026 | Subscriber | | - | MetFirst | 2019- 10-01 | 2019- 11-18 | 2019-11- 18 |
| Globalization and Technology Strategy | MIS 64042 | Subscriber | | | MetFirst | 2019- | Offline - | Leave a Message |



Rubric Standards Report Example

Rubric Standards Report

and the The Quality Matters Higher Education Rubric, Sixth Edition:

21 (81%) out of 26 reviews met standards.

5 (19%) out of 26 reviews met standards after amendment.

There are 26 reviews processed in the results below for

0 (0%) out of 26 reviews didn't meet standards.

| Excel | PDF | Print | | | | | | | Search: | |
|-------------------|----------|--------------------|---|--------|---------------------------|-------------------------|---------------------------------------|-------------------|-------------------------------------|-----------------------|
| | | | Standard | Met \$ | Met Amend [‡] | Not Met [‡] | Percentage Overall ‡ Met | Percentage Met | Percentage Met ‡ Amend | Percentage Not Met |
| | | uctions e compo | make clear how to get started and where to find onents. | 26 | 0 | 0 | 100% | 100% | 0% | 0% |
| 1.2 - 1 course | | ners are | introduced to the purpose and structure of the | 26 | 0 | 0 | 100% | 100% | 0% | 0% |
| | | | ion expectations for online discussions, email, teraction are clearly stated. | 26 | 0 | 0 | 100% | 100% | 0% | 0% |
| expect | ted to c | | nstitutional policies with which the learner is re clearly stated within the course, or a link to ovided. | 26 | 0 | 0 | 100% | 100% | 0% | 0% |
| | | | chnology requirements for the course are clearly on on how to obtain the technologies is provided | 26 | 0 | 0 | 100% | 100% | 0% | 0% |
| | | | ills and digital information literacy skills er are clearly stated. | 25 | 1 | O | 100% | 96% | 4% | 0% |



Role Holders

Examples of Roles:

- Facilitator
- Peer Reviewer
- Master Reviewer
- Course Review Manager



Individuals with QM Roles

- Lists individuals affiliated with your institution that hold a QM role.
- Filter by specific role.

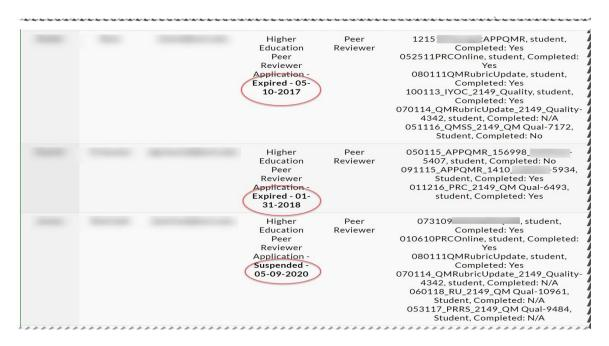
QM Role Holders - Action Required

- Lists all individuals affiliated with your institution with action required in order to maintain eligibility to hold one or more QM roles.
- Shows "Suspended" and "Expired" roles

Action Required Report Example

Suspension = Individual needs to update role application (typically required every year)

Expired = Individual must resubmit role application





Part II: QM Data Dashboard

Objectives



Explain the QMC Data Dashboard tools.



Identify ways the new QMC Dashboard can display and track QM activity data.



Formulate options for using the new QMC Dashboard in internal data/research projects.

What is the Data Dashboard?

The QM Data Dashboard provides QMCs a high-level graphical view of key QM activity data, along with the ability to drill down into specifics.



QM Coordinators can use MyQM to manage their QM implementations.

As QM Coordinator, you can securely:

- Add, View and Manage Individual Accounts / Affiliations
- Communicate with all Individuals Affiliated with your Institution/Organization
- Track Professional Development
- Manage Dedicated Professional Development
- Register Groups for QM Professional Development
- Track Official and Internal Course Reviews
- Track OM Role Attainment / Statuses
- Access Custom Activity Reports
- Analyze Quality Improvements Using the Rubric Standards Report
- Access Recognized Course Certificates and Marks

QM Quality Matters



• Activity Report ?

- Current Institution Training Registrants ??
- Custom Reports (?)
- Faculty Survey Responses
- Individuals Report (?)
- Update Institution Profile

Amy Santo - asanto@qualitymatt Analea Brauburger - abrauburger Angie Pierpont - Angie.Pierpont@ Barbra Burch - bburch@qualitym Bethany Simunich - bsimunich@c Brenda Boyd - brenda.boyd@qua Cathy McAfee - cmcafee@quality Cecelia Green - cecelia.green@qu Christine Voelker -

Access via MyQM





Data for 3 Key Areas



Course Reviews



QM Roles



Professional Development



QM Institutional Dashboard

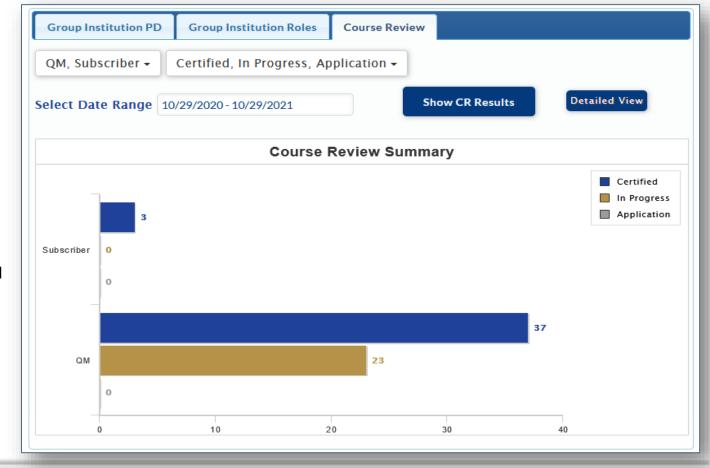
- Example: Course Reviews at institution level includes
- Graph shows review types:
 - QM-managed
 - Subscribermanaged
 - Internal reviews
- And their status



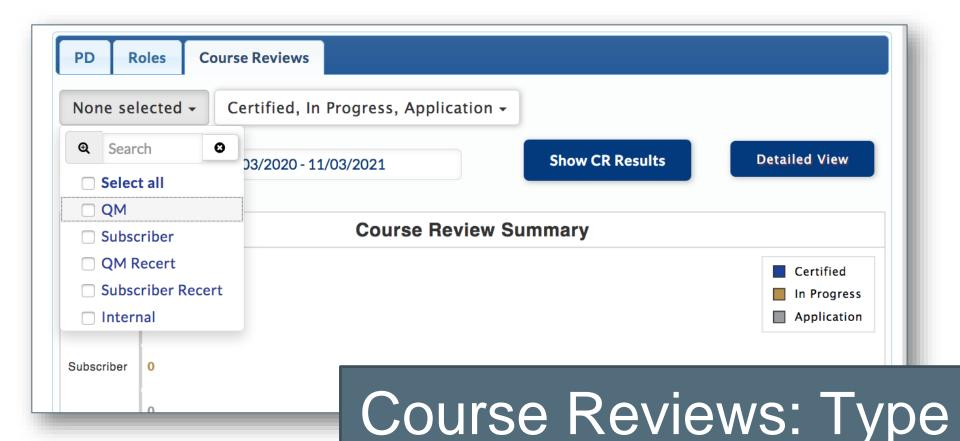


QM System Dashboard

- Example:
 Official course
 reviews at
 system level
- Graph shows review types:
 - QM-managed
 - Subscribermanaged
- And their status

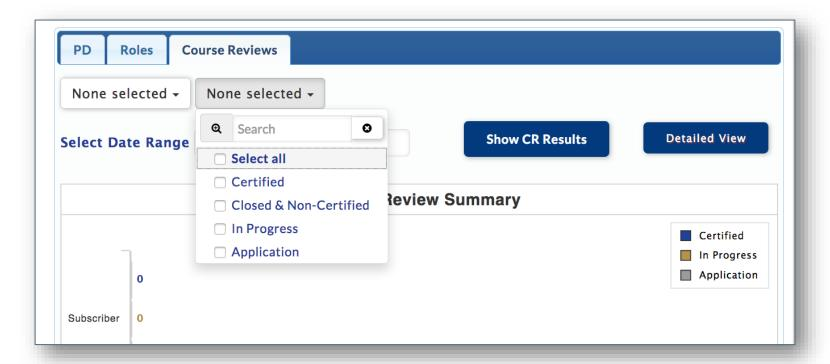




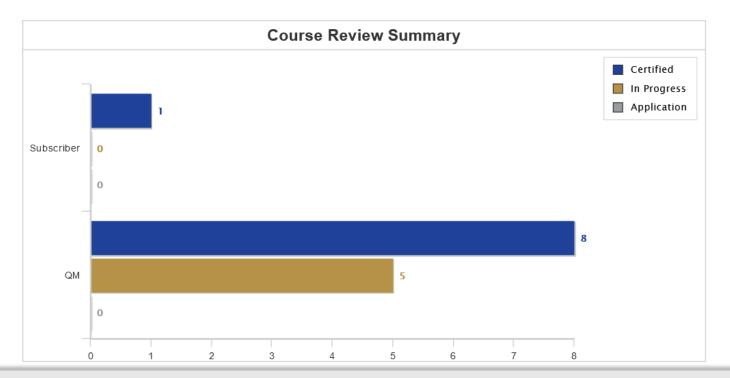




Course Reviews: Status



Course Reviews: sample graph

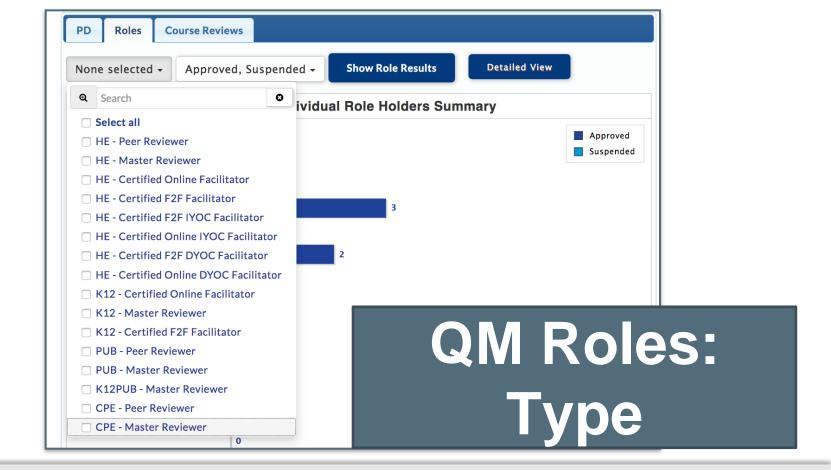




Reviews: Detailed View

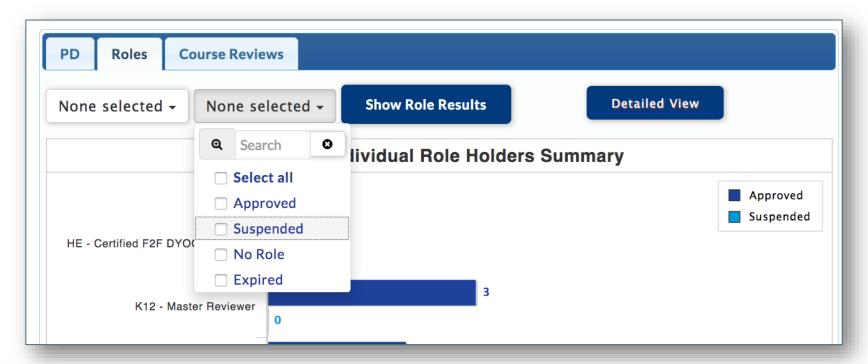
| PDF Print | Excel | | | | | Search: | |
|------------------|--|---------------|--------------------|----------------|-------------------|---------------|---------------|
| Course Number | Course Name \$ | Managed By | Review Progress | Application \$ | Closed Date \$ | Recogonized 🛊 | Status |
| EDLD 5311 | Leading the Implementation of Curriculum | QM | CLOSED | 2020-10-21 | 2020-12-07 | 2020-12-04 | CERTIFIE |
| EDLD 5312 | Decision Making in Curriculum Development | QM | CLOSED | 2020-10-27 | 2020-12-17 | 2020-12-16 | CERTIFIE |
| EDLD 5314 | Leading the Assessment of Curriculum | QM | INPROCESS | 2021-01-27 | | | IN PROGRES |
| EDSE 5310 | Survey of Mild Disabilities | QM | INPROCESS | 2021-02-03 | | | IN PROGRES |
| EDUC 201 | Education Technology | QM | CLOSED | 2020-10-13 | 2020-11-20 | 2020-11-19 | CERTIFIE |
| HIST 101 | Intro to History | QM | CLOSED | 2020-08-26 | 2020-12-17 | 2020-12-16 | CERTIFIE |
| MIS 5330 | Advanced Programming | QM | AMENDF | 2020-11-03 | | | |
| MIS 5360 | Management of Information Systems | QM | CLOSED | 2020-09-28 | 2020-12-30 | 2020-12-30 | CERTIFIE |
| MIS 5375 | Data Mining and Business Analytics | QM | CLOSED | 2020-11-10 | 2021-01-19 | 2021-01-13 | CERTIFIE |
| NURN 4310 | Nursing Research | QM | WORKSHEET | 2020-11-03 | | | |
| owing 1 to 10 | of 16 entries | | | | | Previous 1 | 2 Nex |





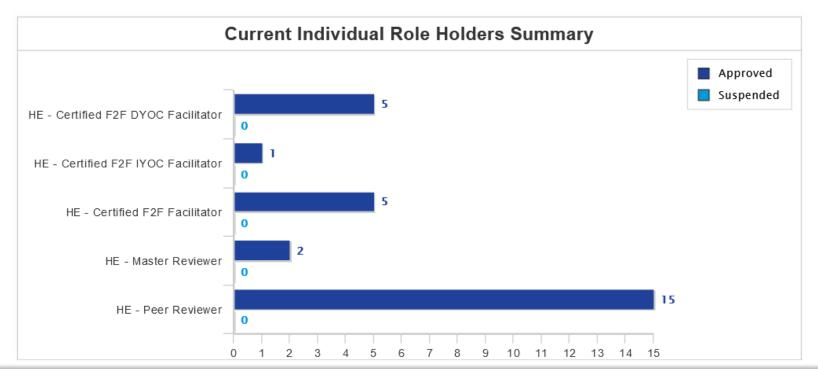


QM Roles: Status





QM Roles: sample graph



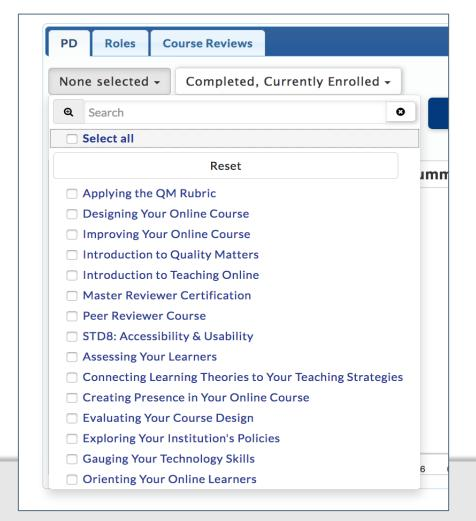


Roles: Detailed View

| Name | * Role | ♦ Status | \$ | Expiration Date |
|------------------------|-----------------------------------|----------|-----------|-----------------|
| Cecelia Green | HE - Certified F2F Facilitator | Approved | | 2023-08-18 |
| Cecelia Green | HE - Certified Online Facilitator | Approved | | 2023-08-18 |
| Christine Voelker | K12 - Master Reviewer | Approved | | 2023-08-18 |
| Claudia Sanchez Bustos | HE - Peer Reviewer | Approved | | 2023-07-06 |
| Claudia Sanchez Bustos | PUB - Peer Reviewer | Approved | | 2023-07-27 |
| David Becker | HE - Certified F2F Facilitator | Approved | | 2022-09-18 |
| David Becker | HE - Peer Reviewer | Approved | | 2022-09-17 |
| David Becker | HE - Certified Online Facilitator | Approved | | 2023-08-02 |
| Fernando Senior | HE - Peer Reviewer | Approved | | 2023-02-27 |
| Fernando Senior | HE - Certified F2F Facilitator | Approved | | 2023-04-02 |



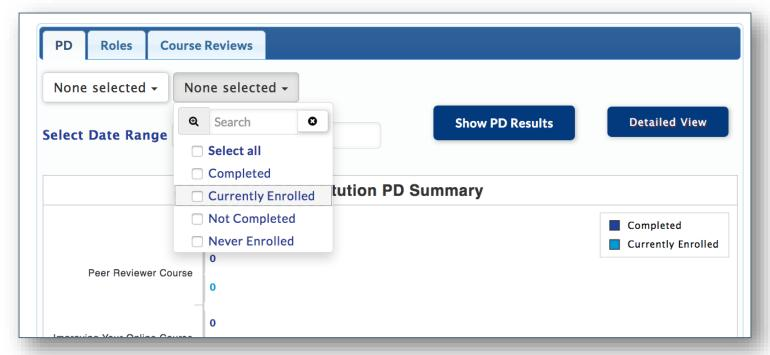
PD List: Type



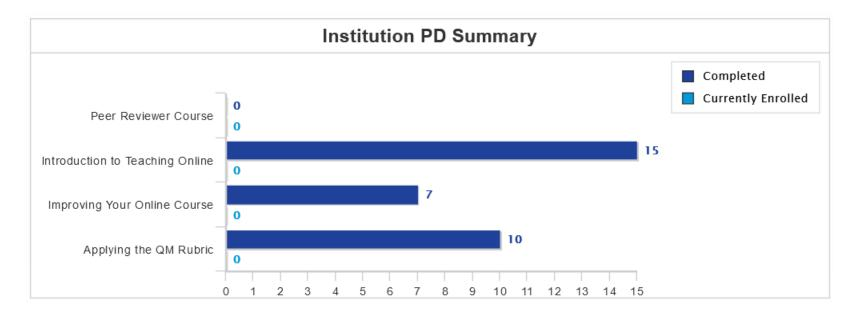


Helping you deliver on your online promise qualitymatters.org

Professional Development: Status



Prof Development: sample graph





PD: Detailed View

| PDF Print | Excel | | | | | Search: | |
|------------------------|---------------------------------|---|-----------|--------------|--------------|-----------------------|---------------------|
| Name ^ | PD Category 💠 | Course Name 💠 | Type \$ | Completed \$ | Completed \$ | Session Start Date | Session End Date |
| Alfonso Thomson | Applying the QM Rubric | Independent Applying the QM Rubric - Virtual (APPQMR) : (Statewide Systems) | INDAPPQMR | Yes | 2020-12-15 | 2020-12-14 | 2020-12-15 |
| Angelique Blackwell | Applying the QM Rubric | Independent Applying the QM Rubric - Virtual (APPQMR) : (Statewide Systems) | INDAPPQMR | Yes | 2020-12-15 | 2020-12-14 | 2020-12-15 |
| Cody Smith | Applying the QM Rubric | Independent Applying the QM Rubric - Virtual (APPQMR) : (Statewide Systems) | INDAPPQMR | Yes | 2020-12-15 | 2020-12-14 | 2020-12-15 |
| Daniel Stone | Improving Your Online Course | Independent Improving Your Online Course - Virtual (IYOC) : (Statewide Systems) | INDIYOC | Yes | 2021-01-13 | 2021-01-13 | 2021-01-13 |
| Jan Brooks | Applying the QM Rubric | Independent Applying the QM Rubric - Virtual (APPQMR) : (Statewide Systems) | INDAPPQMR | Yes | 2020-12-15 | 2020-12-14 | 2020-12-15 |
| Jenneth Igbokwe | Applying the QM Rubric | Independent Applying the QM Rubric - Virtual (APPQMR) : (Statewide Systems) | INDAPPQMR | Yes | 2020-12-15 | 2020-12-14 | 2020-12-15 |
| Karen Brown | Applying the QM Rubric | Independent Applying the QM Rubric - Virtual (APPQMR) : (Statewide Systems) | INDAPPQMR | Yes | 2020-12-15 | 2020-12-14 | 2020-12-15 |



Uses of the QM Data Dashboard






Have you used the QM Data Dashboard?

How do you use (or plan to use) the QM Data Dashboard in support of your QA initiative?

QMC Data Dashboard: Video Demo



Using QM Reports: Free GoogleDoc Guide







More information about data reports can be found in the QMC Training site.



