Save Time, Look Amazing, and Meet QM Standards in Canvas with Cidi Labs Design Tools





Pittsburg State University



Basic Stats

Population: 20,000 Pitt State Students: 6,000 Pitt State Full-time Faculty: 300

Current Online Programs

Undergraduate: 2 Certificates: 11 Graduate: 15

Pittsburg State University



Instructional Design Staff

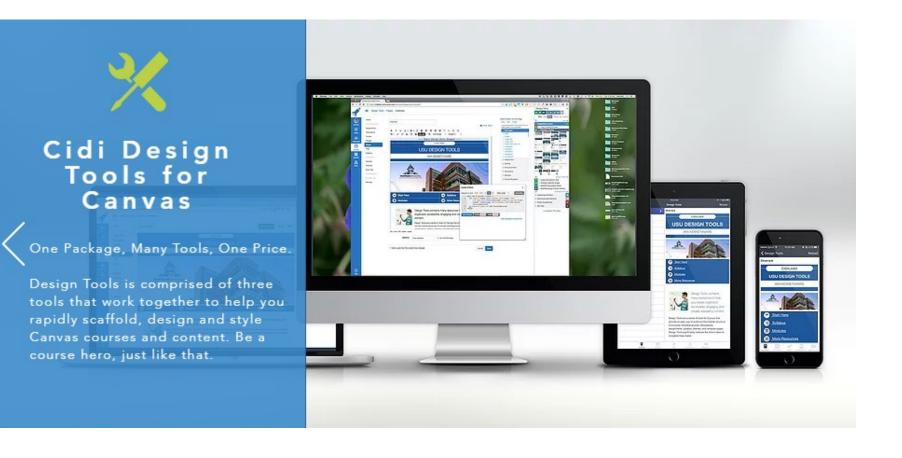


Now that's scary!



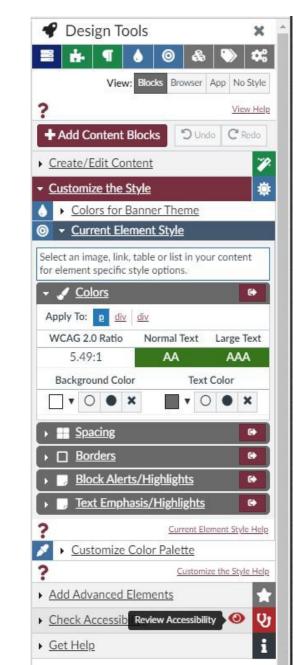
QM Conference 2018

Design Tools by Cidi Labs



Content Editor Tool

- Create, customize, and style content for interactive and engaging courses
- Insert interactive widgets, html snippets, or quick checks to enhance learning outcomes
- Accessibility tools in Design Tools augments Canvas with page-level checks to ensure color contrast, proper table formatting, appropriate image alt- text, proper page heading structures, and link checking






Overview of Adoption Process


- Showed Dean how "slick" courses could look
- CTLT purchased Cidi Labs for COE
- Met with Chair & Faculty teaching in new program
- Program specific info, policies, layout, etc.
- Created a "mock up" for feedback

Syllabus – Policies Template





Customizations Course for Admins



Home Page

Curriculum	Development		
Welc	ome rillas		
Start Here -SRS 1.1	Syllabus & Policies	🚷 Modules	+ Course Resources

QM Specific Review Standard 1.1



Orientation Module

III - Orientation Module	
II Drientation Module Overview	O :
II 🖹 About Your Instructor	S :
E Course Tour	S :
Herein About this Course	S :
Read the Syllabus	S :
# Ø Course Schedule	O :
E Course Grading Policy	S :
E Course Policies and Expectations	S :
E Privacy and Accessibility	S :
E Student Support Services	S :
Student Introductions	♥ :
Image: Syllabus Quiz 0 pts	⊘ :



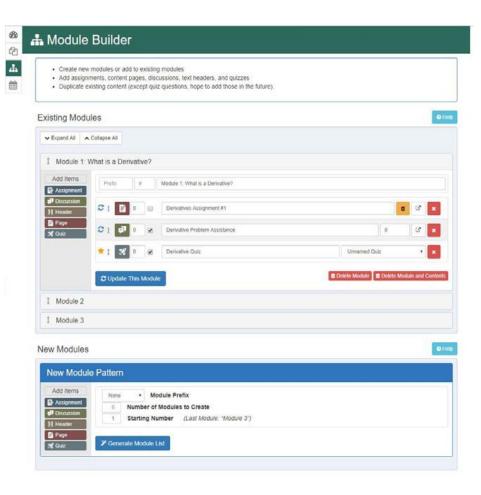
2 More Treats (LTI's)

- 1. Multi-Tool
- 2. Image Embed Tool



Multi-Tool

- Module builder creates course modules with one click
- Due date modifier manages all assignment dates from a single screen
- Scaffold a course shell
- Use templates to create pages



Upload/Embed Tool

- Upload, crop, resize and embed images in your Canvas courses without having to leave Canvas
- Easily customize the homepage image

🌐 🕶 🥜 况 🖾 🌾 🌞 🚺 🔍 🖻 🞢 🆬 12pt 🔹 Paragraph 🔹 🛞 Upload/Embed Image × Original Image Size: 2592 × 1936 pixels Step 1: 2 Choose an Image Selection Size: 2592 × 1167 pixels Step 2: Select Crop Area Q Q + + + + D C E 45° - 1 2 + Select All ## ## Step 3: Choose an Image Size (in pixels) Image can fill 100% of the full Width - 1100 Height - 495 14 Crop & Resize Image Canvas content width without distorting.

Discussion/Questions

Susan Dellasega

Sr. Instructional Designer, Center for Teaching, Learning & Technology 620-235-4270

sdellasega@pittstate.edu

• Jennifer Pursley

Faculty Development Specialist, Center for Teaching, Learning & Technology 620-235-4847

jpursley@pittstate.edu

Jacoba Behunin

Sales and Marketing Manager, CidiLabs 435.757.0034 Jacoba@cidilabs.com



REQUEST A SANDBOX TODAY AT CIDILABS.COM

Request a sandbox account and get a demo: cidilabs.com

Contact: Jacoba Behunin Jacoba@cidilabs.com 435.757.0034 (m)