



Who We Are

- 10 individually accredited colleges, supported by a district office
- Certificates (461) and degrees (130)
- 7,087 active courses
- Locally elected Governing Board
- 9 out of 10 colleges designated as Hispanic Serving Institutions (HSIs)
- 23,048 Completions (2021)

























Purposes for LMI Usage at MCCCD

Program Creation

Program Review

Strategic Planning

Curriculum Alignment

Skill Alignment

Grant Applications

Market Tendencies

Educational - LMI Intersections

Research























Data Sources

Public Sources











Private Vendors







Internal Data/Surveys
























Products Developed

- Viability Reports
- **Environmental Scans**
- LMI Dashboards
- **Economic Analysis**
- Raw Data
- **Enrollment Trend Analysis**
- Presentations

















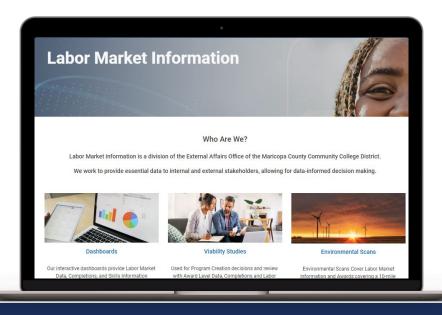








Delivery Methods





Website

Dashboards



















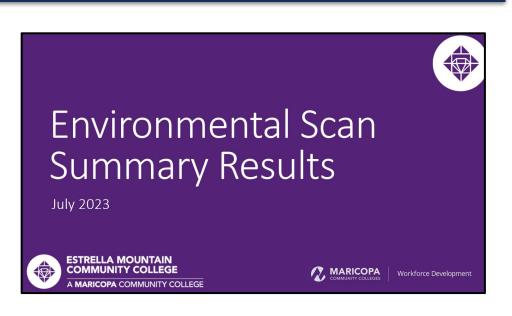




Delivery Methods

Reports Presentations





















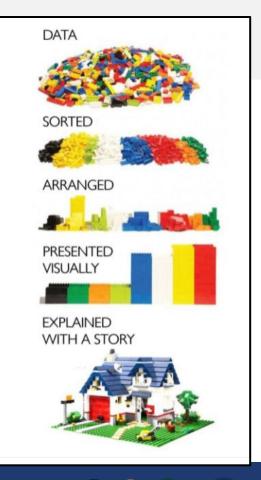






Challenges using LMI

- Data literacy
- Insights rather than data
- Data collaboration faculty, administration, data staff
- Communication what are they really asking for?
- Funding human and data resources
- Data availability expensive!
- Sources hard to research/overload























Data in Action





































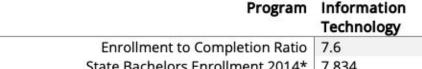
Data in Action



2022



orkforce and Economic Development Office Maricopa Community Colleges



State Bachelors Enrollment 2014* 7,834 State Bachelors Enrollment 2020* 10,404 State Bachelors Completion 2020 (Cohort 2014) 1,306 MCCCD Bachelors Enrollment 2020 (Cohort 2014) 116 MCCCD Expected Enrollment (2024) 122 MCCCD Even Enrollment at 16% Share 1,654 MCCCD Market Share 1% % Maricopa County Market Share | 100%

Table 1: Enrollment Simulations using Graduation Rates























Data in Action

MARICOPA COMMUNITY COLLEGES Bachelor's Degree Programs

Color Key: Green = High priority/weight | Yellow = Medium priority/weight | Red = Low priority/weight

SB1453 Requirements				
Criteria - Evidence/KPI		Rating		
Evidence is provided to demonstrate workforce need for the Baccalaureate Degree program in the region served by the community college	Evidence/KPI	Exemplary (3)	Emerging (2)	Minimal (1)
	Local workforce needs exist and are currently unmet as demonstrated by the # of employers that are hiring (or are projected to hire) for this position requiring a bachelor's degree va sasociate or certificate award	Proposal demonstrates significantly increasing projected growth for jobs or career pathways requiring a bachelor's degree associated with this program of study.	Proposal demonstrates a consistent increase in projected growth for jobs or career pathways requiring a bachelor's degree associated with this program of study.	Proposal demonstrates little to no consistent projected growt for jobs or career pathways requiring a bachelor's degree associated with this program of study.
	Local workforce needs exist and are currently unmet as demonstrated by the # of industries/caree pathways (or are projected) available requiring a bachelor's degree vs associate or certificate award level	Proposal demonstrates significant growth in projected annual openings for positions requiring a bachelor's degree associated with this program of study.	Proposal demonstrates annual openings for the positions requiring a bachelor's degree associated with this program of study that is consistent and projected to increase.	Proposal demonstrates annua openings for the positions requiring a bachelor's degree associated with this program study that is consistent but no projected for growth and/or retracting.
	Local workforce needs exist and are currently unmet as demonstrated by the # of graduates compared to workforce demand of jobs requiring a bachelor's degree vs associate or certificate award level	Proposal demonstrates a significant gap in graduates as compared to employees needed with a bachelor's degree associated with this program of study.	Proposal demonstrates little to no gap in graduates as compared to employees needed with a bachelor's degree associated with this program of study.	Proposal demonstrates there an excess of graduates as compared to employees needed with a bachelor's degree associated with this program of study.

- Data is used to create a short list of priority areas
- Viability is reviewed against 23 criterion
- Colleges use the data to conduct internal and external viability
- I MI information is shared with the Governing Board for authorization























Lesson from the Data Trenches

- Increased buy-in and use of LMI; especially for faculty and administration to propose and execute innovative strategies
- More work is needed to increase investment and data literacy
- College level research is imperative
 - Inferences about Published research/benchmarking vs colleges realities
 - Understand Zone Economic and Labor Environment and its relation to college data (Enrollment, Completion, Attrition etc)
- Industry demand does not necessarily translate into student demand




















Resource Samples









Reports

Presentations (ES)

<u>Dashboards</u>

Research Bachelors



















