

S.O.S. How to rescue sinking online courses

Janet George, Ed. D.

Instructional Designer & Assistant Professor
Oral Roberts University



Objectives . . .

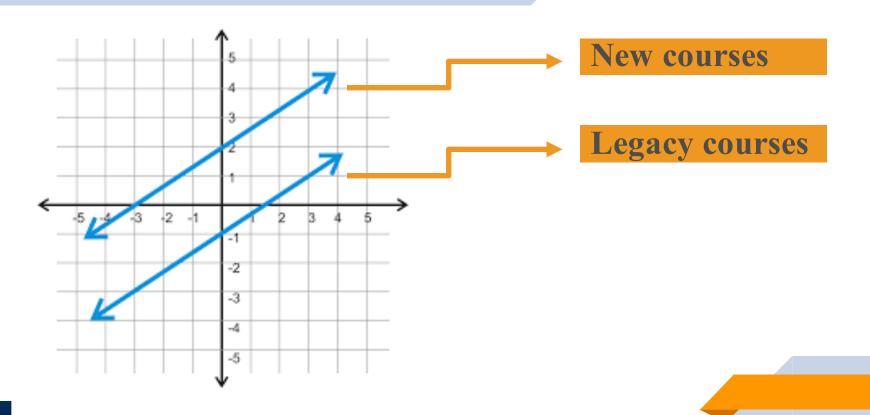
By the end of this workshop, you should be able to –

- Know the value of the Faculty Guide
- Identify QM Standards embedded in the Faculty Guide
- Rescue 'sinking' courses using the Faculty Guide





Our story ...





The problem ...







S.O.S. The need for a rescue operation






Faculty Guide to the rescue...





Faculty Guide to the rescue... Aligning with QM Standards





START HERE

Hell (FirstName) and welcome to {OrgUnitName}!

To get started, click on the following links to read the Course Syllabus and other course information. Next, click on "Week 1" on the left-hand navigation bar and engage the content. Note that each week, starting with Week 1, is divided into three sections:

- · OVERVIEW: Lists the learning objectives of the week/unit
- STUDY: List of learning materials to study
- ASSESS: Lists assignments due by end of the week/unit

Due dates: Unless otherwise noted, all assignments/assessments are due by Day 7 (Sunday) at 11:59PM CT (US Central). The one exception is that your first Forum post is due by Day 3 (Wednesday) at 11:59PM CT (US Central). Days are designated with Monday being Day 1 and Sunday being Day 7 throughout the weeks in the semester.

Don't forget to post to the Introductions forum in the Discussions' Community Area of the course. Click the Resources tab at the top of the page to access ORU Online help and support links.

LPSY 301 Course Syllabus

LPSY 301 Course Calendar

Meet Your Professor

Meet four Professo

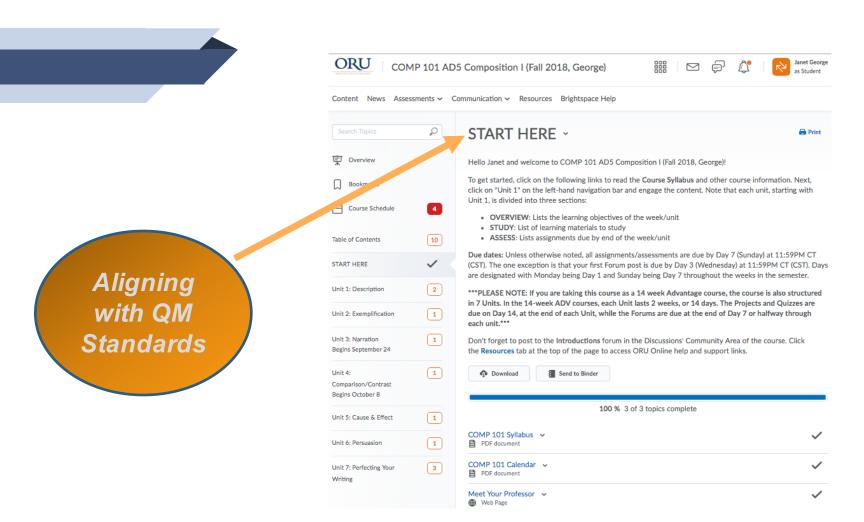




Aligning

with QM

Standards



SRS 1.1. Instructions make clear how to get started and where to find various components.





Aligning with QM Standards

Unit 2: OVERVIEW

How often have we heard someone say, "Give me an example of that"? We use examples both to explain unfamiliar ideas and to support our statements. This week you will read examples of how globalization and modern technology can help us gain new perspectives on life but also lead to misuse if we are not careful. You will also work on writing an exemplification paragraph, where you use specific, detailed examples to support your ideas.

After successfully completing this unit's assignments, you should be able to:

- 2.1 Defend your opinion on a social issue (Forum 2a)
- 2.2 Explain how different perspectives can reshape ideas (Forum 2b)
- 2.3 Write an exemplification paragraph (Project 2)

SRS 2.3. Learning objectives are stated clearly, are written from the learner's perspective, and are prominently located in the course.





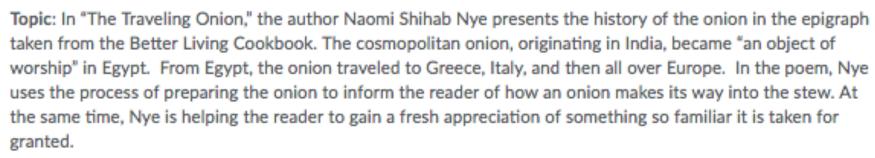
Aligning with QM Standards After successfully completing this unit's assignments, you should be able to . . .

2.2. Explain how different perspectives can reshape ideas (Forum 2b)

Forum 2b: The traveling onion >



Discussion Topic



Nye shows an ordinary onion in a new perspective. What causes people to gain a new perspective? Tell about a time you received or achieved a new perspective. Support your answer with specific examples and details.

SRS 3.1. The assessments measure the achievement of the stated learning objectives.





	Program Outcomes (PO)	Course Objectives (CO)	Weekly Objectives (WO)	Assessment
Aligning with QM Standards	(9)	CO1. Know the impact of HCI on society, the economy and culture. (BL2, PO2) CO2. Analyze the fundamental principles of interface design. (BL4, PO15)	1.1 Explain how practical guidelines and good practices improve user interfaces (BL2, CO1). 1.2 Analyze and compare design alternatives (BL4, CO2)	Forum 1 Design Challenges (BL2, WO 1.1) Project 1 Web Site Critique (BL4, WO 1.2)

SRS 3.4. The assessments used are sequenced, varied, and suited to the level of the learners.





For example...







Legacy Project

140 Legacy courses

GOAL: Template 140 courses

RESOURCES:

4 Student Workers, 2 Designers, 1 **Technologist**

TIMEFRAME: 9

weeks

127 Faculty Guides

PROCESS:

Content organized into **Faculty Guides**

QUALITY CONTROL:

Designers reviewed 127 **Faculty Guides**

123 D2L Courses

D2L Course

Shells: Created for each legacy course

MASTER TEMPLATES:

123 Ready-tocopy Master **Templates**



Faculty Guide ---

One step at a time...







Step by step . . .

- Step 1: Syllabus
- Step 2: Weekly Themes
- Step 3: Course Content Week 1
- Step 4: Align Grid & Calendar Week 1





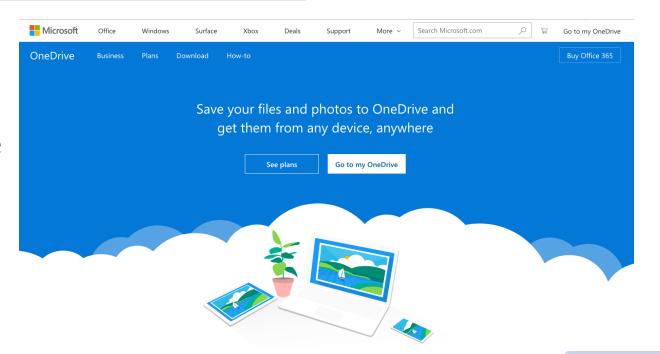
- Faculty Guide
- QM Standards
- Detailed instructions
- Feedback loop





Tips & Tricks

Cloud storage (OneDrive)

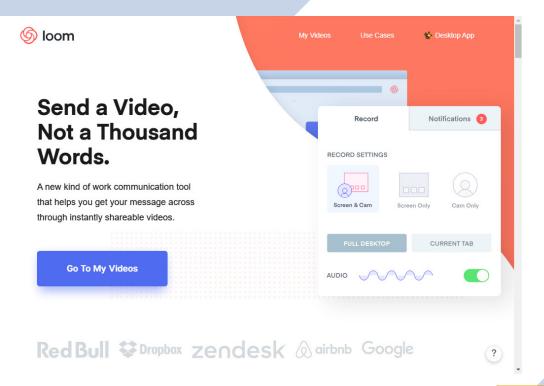






Tips & Tricks

Loom (Easy tutorials)





Objectives . . .

By the end of this workshop, you should be able to –

- Know the value of the Faculty Guide
- Identify QM Standards embedded in the Faculty Guide
- Rescue 'sinking' courses using the Faculty Guide





S.O.S.

How to rescue sinking online courses



THANK YOU!