# Creating a Rubric for Professional Learning Conversations and Virtual Teacher Evaluations

Using the NSQ Standards, Charlotte Danielson, Framework, Leader in Me (LIM) goals, and our internal pillars






Michele Nickels
Director



Linda Schuerman Associate Director



Shawna Stueck Associate Director



## Background: What is <u>Wisconsin Virtual School</u>?

Wisconsin Virtual School (WVS) is the state-led online and blended learning supplemental program that partners with school districts throughout Wisconsin, to offer online courses to students in grades K-12. WVS has operated out of CESA9 since 2000 with over half of Wisconsin school districts participating in the program.





### Our Staff

#### WVS Administrative Team

7 members & 2+ support staff

## WVS Teacher Consultants

over 100 consultants asynchronous K-12

### **WVS Teachers**

2-5 teachers
WVS Plus Programming
(Includes live
instruction)
K-8



## Beyond Preparing the Digital Space

Feedback is provided on evidence submitted within our training course to all WVS teachers and consultants by a trained peer and/or WVS staff. The course design and feedback for preparing the digital space is directly connected to the <u>Quality Matters 5th Edition K-12 Standards</u>.



Which teacher
evaulation tool do you
currently use?







## Grounding our Work:

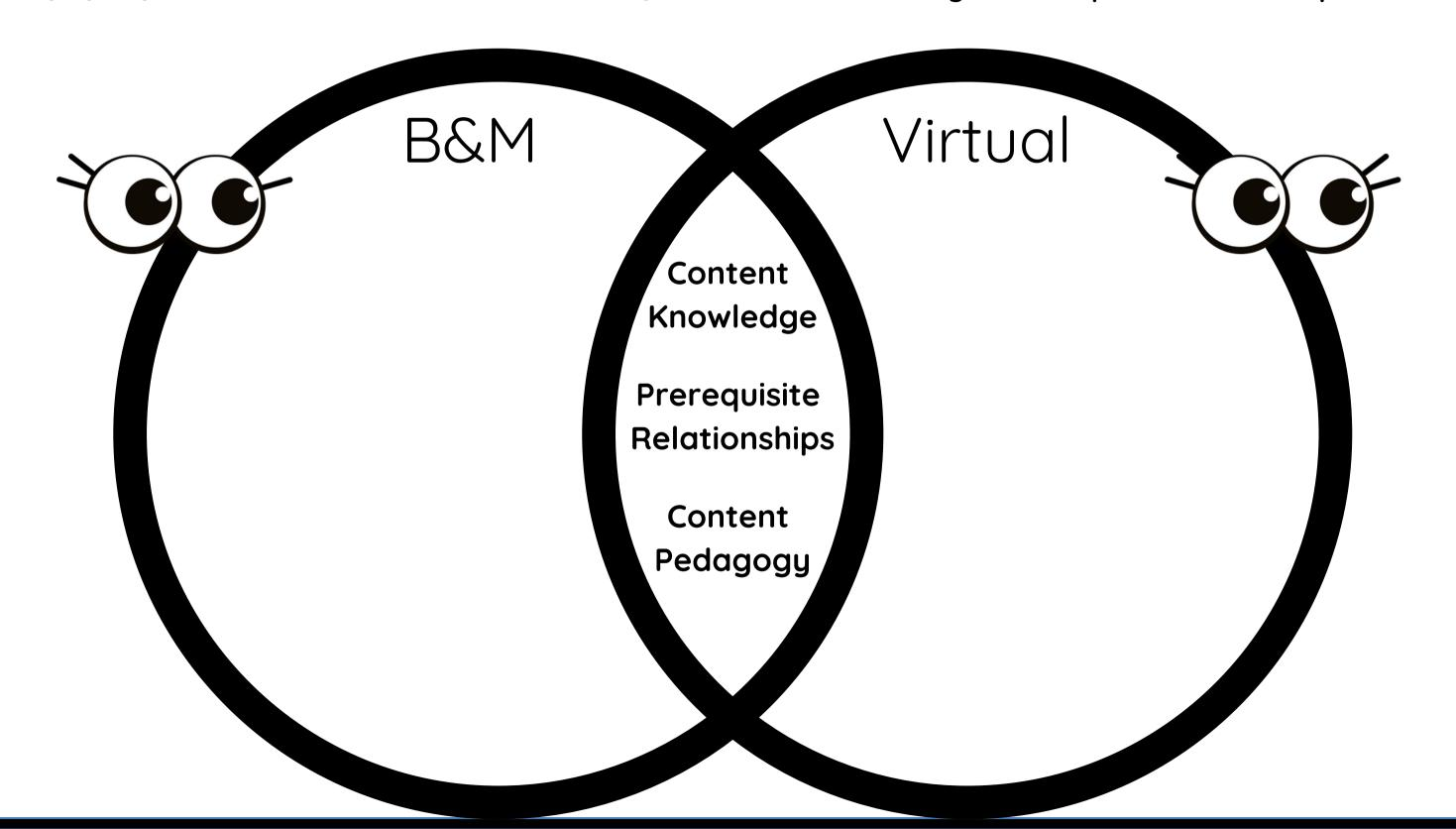


#### WVS will have a Meaningful Impact through commitment to the following priorities:

| Wisconsin Virtual School   |   |   |  |  |  |
|--|---|---|--|--|--|
| Exceptional People   | Trusting Partnerships   | Responsive Services   |  |  |  |
| Definition: Professionals with integrity who connect, grow, and inspire.   | Definition:<br>Relationships rooted in shared vulnerability<br>and belief in working toward a common<br>goal. | Definition:<br>Providing what is needed when it is needed.                                  |  |  |  |
| Long-Term Goals  |   |   |  |  |  |
| To employ, grow, and retain exceptional people who provide high-quality and meaningful services at every level and with every interaction. | To have collaborative, <b>trusting partnerships</b> with each other and our stakeholders.                     | To be the resource of choice to provide responsive, innovative, and collaborative services. |  |  |  |

PLANNING & PREPARATION

1a Demonstrating Knowledge of Content and Pedagogy
• Content knowledge • Prerequisite relationships • Content pedagogy

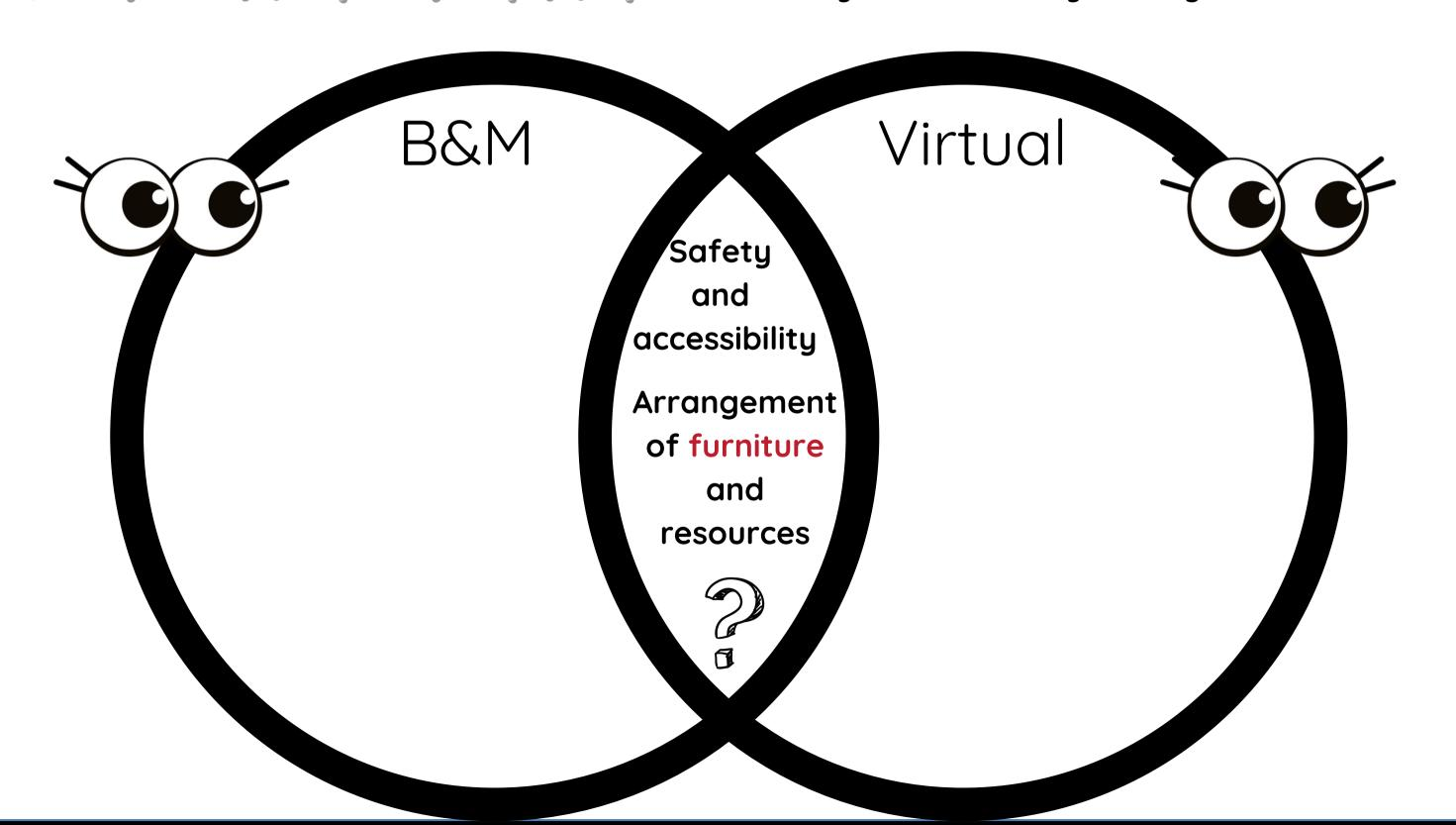




THE CLASSROOM ENVIRONMENT

2e Organizing Physical Space

• Safety and accessibility • Arrangement of furniture and resources

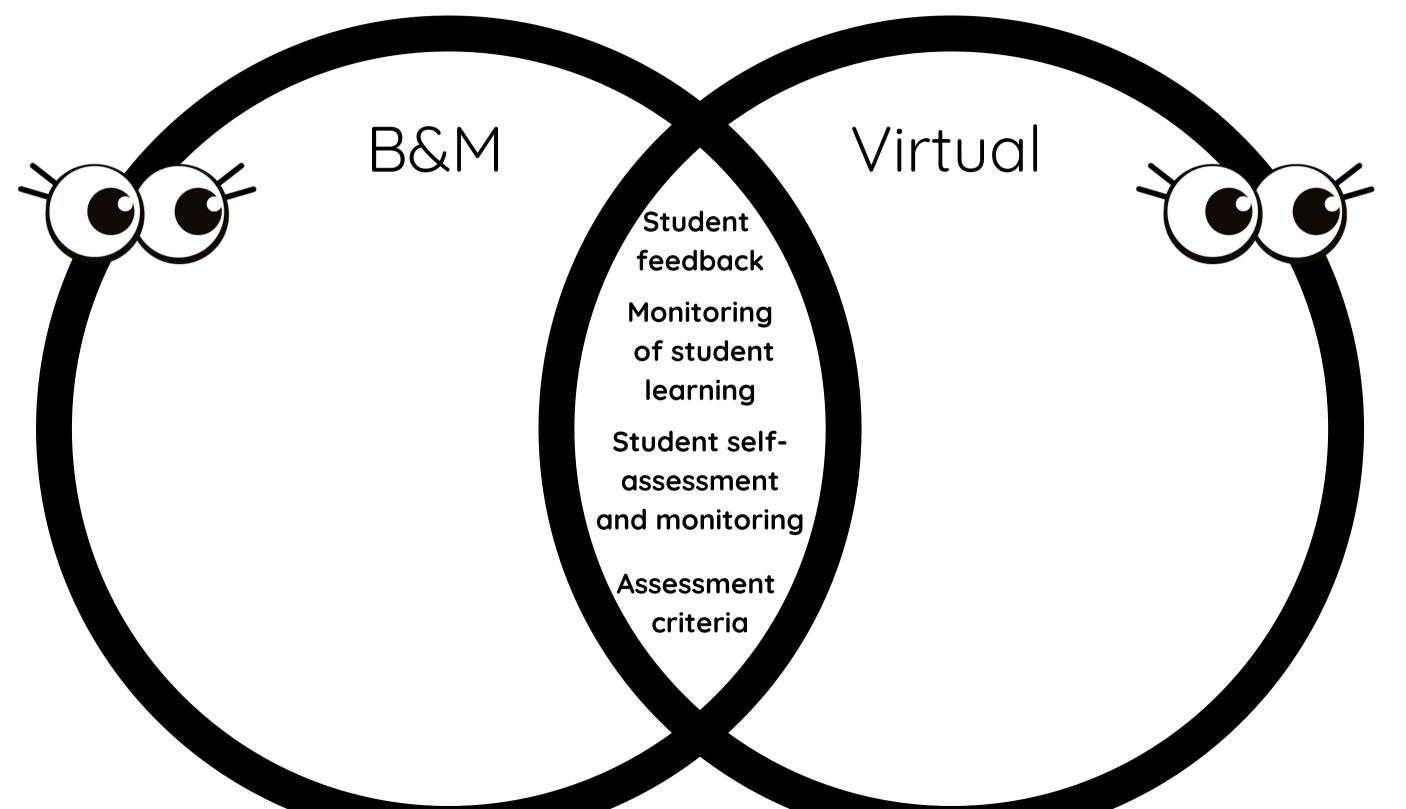




INSTRUCTION

3d Using Assessment in Instruction

- Assessment criteria Monitoring of student learning
- Feedback to students Student self-assessment and monitoring

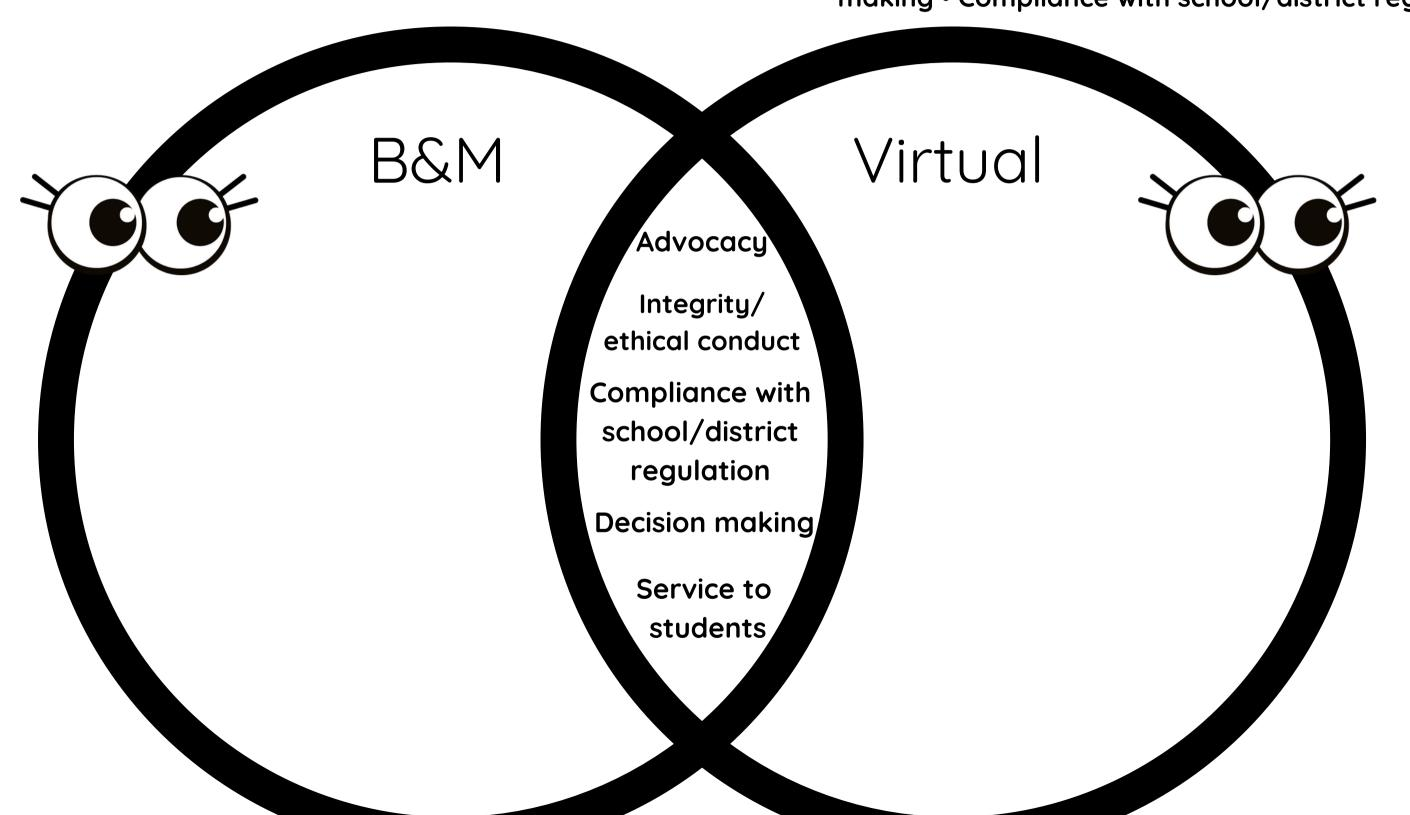




PROFESSIONAL RESPONSIBILITIES

4f Showing Professionalism

•Integrity/ethical conduct • Service to students • Advocacy • Decision-making • Compliance with school/district regulation





#### **The Classroom Environment**

#### **2c Managing Classroom Procedures**

- Instructional groups Transitions Materials and supplies
  - Non-instructional duties
- Supervision of volunteers and paraprofessionals

#### 2d Managing Student Behavior

- Expectations Monitoring behavior
  - Response to misbehavior

#### **2e Organizing Physical Space**

- Safety and accessibility
- Arrangement of furniture and resources

#### Standard B: Digital Pedagogy

NSQ B3: The online teacher uses different types of tools to interact in online courses in order to nurture learner relationships, encourage learner interactions, and monitor and motivate learner engagement.

**CD B1:** Verbal and written content-related language used by teachers and students is academically rigorous, accurate, and subject and grade appropriate.

WVS B1: The online teacher is proficient at communicating using various formats (e.g., text audio, video, synchronous, asynchronous) and selects the format that is best for the specific situation and purpose.

**WVS B2**: The online teacher consistently utilizes best practices for online learning and teaching.

**NSQ B5:** The online teacher supports safe digital learning spaces for all learners (e.g., data ownership and privacy expectations, digital identity curation.)

**WVS B3:** The online teacher models consistent, proactive, and purposeful measures to build community. Teachers are ultimately responsible for setting the right tone in the online classroom.

**NSQ B2:** The online teacher incorporates discipline-specific technologies, tools, and resources to meet individual learner needs.

CD B2: Teachers seek and provide additional aligned resources and supports that make content and curriculum materials accessible to students and address their individual needs

**CD B3:** When appropriate, teachers use their expertise to alter or replace pre-planned activities based on students' understanding, questions, and interests



## WVS PLUS Observation Rubric


#### WVS Plus Observations - Full Document

Teacher:

Observer:

Date:

Observation Type:



#### WVS will have a meaningful impact through commitment to the following priorities:

| NSQ Teaching Standards                       | Exceptional People Professionals with integrity who connect, grow, and inspire.   | Trusting Partnerships Relationships rooted in shared vulnerability and belief in working toward a common goal.              | Responsive Services Providing what is needed when it is needed.  |
|--|---|---|--|
| Standard A:<br>Professional Responsibilities | NSQ A2: The online teacher is a reflective practitioner.  CD A1: Teachers identify personal and professional growth areas and | NSQ A8: The online teacher maintains accurate records of relevant information and communications in the appropriate format. | NSQ A9: The online teacher can explain his or her responsibilities in carrying out local or national law or mandates related to accessibility. |
|  | independently seek opportunities to develop and refine their knowledge.   | WVS A1: The online teacher creates<br>a safe environment for engagement,<br>active learning that helps to alleviate         | wvs A3: The online teacher responds to email communications and grades submitted work within   |
|  | that their collective actions can   | classroom management issues.  | expected timelines.  |



## Observations Tool



Additional tutorial: Feedback Tool



## WVS Plus Teacher Evaluation: Lesson Observation Name of Teacher: Date of Lesson: Context of Lesson & Learners: (Grade level of students, subject, # of students participating, # of students receiving Specialized Instruction locally, any pre-teaching that happened to build to this lesson, etc.) Specific Learning Targets & Objectives of the Lesson: Reflection: Please share your reflection on the lesson. Did you meet the intended learning objectives? How do you know? Is there anything you would do differently?

# Initiating Conversations Around Educator Growth

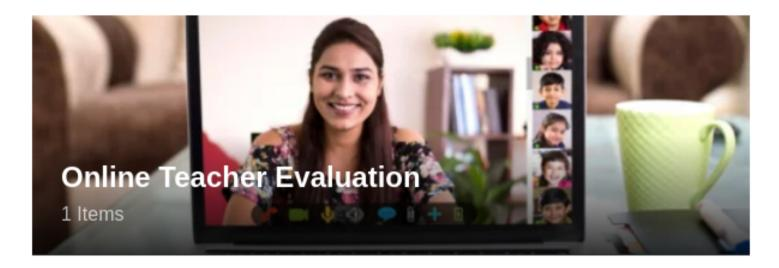




## Looking Ahead: 2gnoMe

- Assigning specific resources given areas of improvement
- Grouping teachers by content-area, grade level
- Use of mentors





Thank you for providing information for your program/school.



WVS Plus Observation - Full Document

Google

Powered by wakelet

## Evaluation Ideas/Tools Join Code: t93afxb1

### Click Join as a Guest





Michele Nickels mnickels@cesa9.org

Linda Schuerman Ischuerman@cesa9.org

Shawna Stueck sstueck@cesa9.org

